

0 то 6V, 12A, 72W





Description:

Digital Voltage Regulator (DVR) is a variable regulator, which regulates DC from 27V typical (18-33V) to 0 to 6V in 42 steps by rotating Knob on front panel to regulate the intensity of illumination of aircraft instruments internal light and placed on instrument panel. This has two independent channels with 27 VDC (typ) as input to each channel. The input 18 to 33 V (Nominal 27V) is regulated to 6V DC and varied from 0 to V to control the intensity of illumination.

By rotating knob on front panel in clock wise direction, the voltage increases from 0 to 6 V DC and as well as in counter clock wise direction, the voltage decreases from 6 to 0V DC. Knob on front panel with no extreme limit positions. Rotation of regulator knob with the power supply off does not change the last stored value of output voltage.

When knob in clock wise direction, and with the maximum output voltage value attained within a maximum of one turn of the knob and further rotation of the knob not resulting in any voltage increase. As well as when knob in counter clock wise direction, and with the minimum output voltage value attained within a maximum of one turn of the knob and further rotation of the knob not resulting in any voltage decrease.

Applications:

- Intensity control of LEDs or display.
- Time Critical Projects
- Adjustable 'CV' mode.
- DC—DC conversion.

Key Features:

- Efficiency up to 90%
- Two channel input and output.
- Wide input range : 18 33VDC per channel
- Variable output from 0 to 6V in 42 steps per channel.
- Output current maximum of 6A per channel.
- 72W maximum output power.
- 100W max output power if heat sink added.
- Stand by Mode: 0 to 1.2V.
- YELLOW indication in stand by mode.
- Operation Mode: 1.2 to 6V.
- GREEN indication in operation mode
- Over current protection.
- RED indication in Over current protection mode
- Indication of non-presence of input voltage.
- Rotation of regulator knob with the power supply 'OFF' does not change the last stored value of output voltage.
- Knob is multiple turn with no extreme position limits.
- Small in size.
- -40 to +65^oC.

VARITURN ELECTRO PRODUCTS (P) LTD.

196, Phase-II, IDA, Charalapally, Hyderabad-500051, Telangana, INDIA. Tel: +91 40 27261308, 32443011, Fax: +91 40 27261309





0 то 6V, 12A, 72W

Electrical Specifications:

Parameter	Specification
Input voltage	18-33 VDC (Nominal: 27VDC)
Output voltage	0-6VDC (Variable in steps)
Number of input channels	2
Number of output channels	2
Total steps	42
Step 1 to 2 (Standby mode)	0 to 1 V
Step 3 to 3 (Standby mode)	1 to 1.2V
Step 3 to 38 (Operation mode)	1.2V to 6V
Fuse at input side in both channels	2A
Maximum Load current	6A per channel
Continuous operating time	24 h (min)
Warm up time upon power application	10 s max
Time between failures	50000 h min

Special Features:

Parameter	Specification
	e power supply off does not change le of output voltage
Knob is multiple turn with	no extreme position limits
Standby mode	LEDs K and ∏ illuminates continuous YELLOW.
Operation mode	LEDs K and ∏ illuminates continuous GREEN.
To increase the output voltage from 0 to 6V	Clock wise direction in one full rotation.
To decrease the output voltage 6 to 0V	Counter clock wise direction in one full rotation.

Mechanical Specifications:

	Length (mm)	Width (mm)	Height (mm)
Excluding Front panel knob	109 ±0.2	48 ±0.1	48 ±0.1
Including Front panel knob	135 ±0.2	48 ±0.1	48 ±0.1





0 то 6V, 12A, 72W

Environmental Specifications:

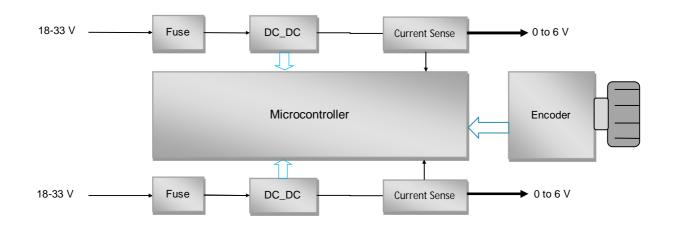
Parameter	Specification
Vibration	Loads in the frequency range of 5 through 2KHz
Displacement amplitude	2.5mm max
Impact loads with acceleration	Up to 78.4 m/ s ²
Linear acceleration	Up to 10 g , Up to 15 g – for attachment fittings
Reduced atmospheric pressure	Up to 2.3 kPa (17 mm Hg)
High ambient operating temp	+65°C
Low operating temp	-40°C
Short time High operating temp	+85°C
Limit High temp	+65°C
Limit Low operating temp	-40°C
Relative humidity	96 % max at +40°C
Sea water spray with water content	3 g/ m ³ dispersion of 20 um max at +35°C
Dew and internal icing	
Radiation solar	
Acoustic noise	<130 dB
1Static dust (sand)	Humidity of 50 %, circulation rate of 1. 0 m/s, and concentration of 3 g/m ³

VARITURN ELECTRO PRODUCTS (P) LTD. 196, Phase-II, IDA, Charalapally, Hyderabad-500051, Telangana, INDIA. Tel: +91 40 27261308, 32443011, Fax: +91 40 27261309




0 то 6V, 12A, 72W

Functional Block Diagram:



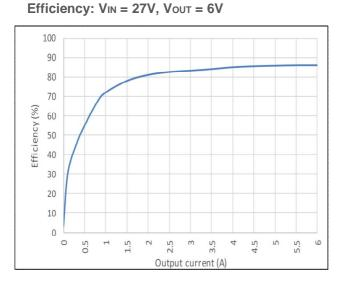
Mechanical Outline:



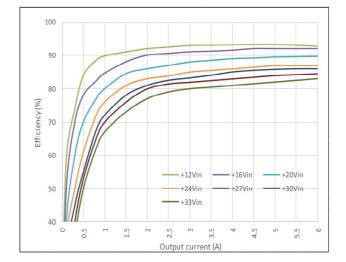
VARITURN ELECTRO PRODUCTS (P) LTD. 196, Phase-II, IDA, Charalapaliy, Hyderabad-500051, Telangana, INDIA. Tel: +91 40 27261308, 32443011, Fax: +91 40 27261309



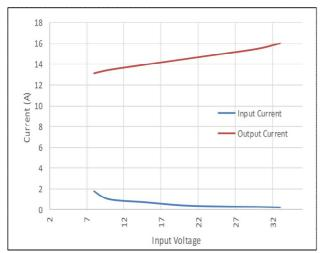
Performance Graphs:



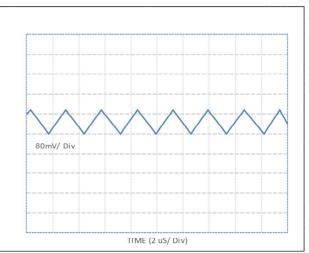
Efficiency: Vout = 6VDC @ 25°C



Short circuit current



12VIN, 6VOUT @ Full Load, BW = 20 MHz



VARITURN ELECTRO PRODUCTS (P) LTD. 196, Phase-II, IDA, Charalapally, Hyderabad-500051, Telangana, INDIA. Tel: +91 40 27261308, 32443011, Fax: +91 40 27261309



DIGITAL VOLTAGE REGULATOR Rev: 00, March 2015, <u>www.variturn.com</u>

0 то 6V, 12A, 72W

Interface details:

Least	Location Connector Type Descri		Description	cription Input/ Output		<u>Signal</u> <u>Type</u>	Signal value			
Locatio			Description				<u>Min</u>	<u>Тур</u>	<u>Max</u>	
	CH1	3 pin Terminal block	Interface for Channel-1	Input	From System	DC	18 V	27 V	33 V	
	GIT		Output	Interface for Channel-1	To System	DC	0		6.1 V	
Rear Panel	CH2	3 pin Terminal block	Interface for Channel-2 Indication for Channel-1	Input	From System	DC	18 V	27 V	33 V	
itear i anci	UTZ	5 pin reminal block			Output To System	To System	DC	0		6.1 V
	К	Multi-color LED		Output	Indication	Light				
	Π	Multi-color LED	Indication for Channel-2	Output	Indication	Light				
Front Panel		Knob	To change the output voltage	Input	Manual	Manual				

Connector (CH1) details:

<u>Sl.no</u>	Pin Number	Description
1	1	27 VDC (Typ)
2	2	GND
3	3	Variable from 0 to 6V

Connector (CH2) details:

<u>Sl.no</u>	Pin Number	Description
1	4	27 VDC (Typ)
2	5	GND
3	6	Variable from 0 to 6V

Indicator ('K' LED) details:

<u>Sl.no</u>	Indication	Description
1	Continuous YELLOW	Channel-1 Standby mode
2	Continuous GREEN	Channel-1 Operating mode
3	RED (max of 1 sec)	Channel-1 Output short
4	YELLOW/ GREEN blinking 500msec 'ON' and 500msec 'OFF'	Channel-1 fine and Channel-2 input not present
5	YELLOW/ GREEN blinking 200msec 'ON' and 200msec 'OFF'	Channel-1 fine and Channel-2 input not present and Knob is rotating
6	OFF	Channel-1 and 2 input not present or Channel-1 indication problem

Indicator (' ,' LED) details:

<u>Sl.no</u>	Indication	Description
1	Continuous YELLOW	Channel-2 Standby mode
2	Continuous GREEN	Channel-2 Operating mode
3	RED (max of 1 sec)	Channel-2 Output short
4	YELLOW/ GREEN blinking 500msec 'ON' and 500msec 'OFF'	Channel-2 fine and Channel-1 input not present
5	YELLOW/ GREEN blinking 200msec 'ON' and 200msec 'OFF'	Channel-2 fine and Channel-1 input not present and Knob is rotating
6	OFF	Channel-1 and 2 input not present or Channel-2 indication problem

VARITURN ELECTRO PRODUCTS (P) LTD.


196, Phase-II, IDA, Charalapally, Hyderabad-500051, Telangana, INDIA. Tel: +91 40 27261308, 32443011, Fax: +91 40 27261309


101. +91 40 27201300, 32443011, Fax. +91 40 27201309



0 то 6V, 12A, 72W

Rear panel details:





VARITURN ELECTRO PRODUCTS (P) LTD. 196, Phase-II, IDA, Charalapally, Hyderabad-500051, Telangana, INDIA. Tel: +91 40 27261308, 32443011, Fax: +91 40 27261309